

General notes : This drawing is to be read in conjunction with other C&M landscape drawings and specifications. 2. Any discrepancies between sources of information should be immediately notified to the Landscape Architect for clarification. 3. Do not scale off this drawing other than for planning purposes.

4. All dimensions in mm unless otherwise



Buildings - Existing & Proposed



Hedges - Existing & Proposed







Parkland Meadow

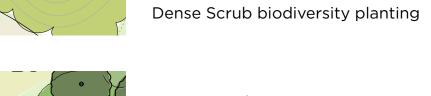


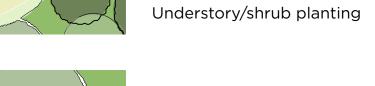
Existing Trees Retained





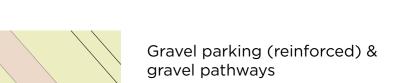
Woodland Infill planting






Shrub planting





Planters/grating over light wells






Resin-bound parking aisles & pathways



View lines



Urns/Ornament



EV Charging Points





	Q	Red line boundary adjusted	13.10.23	QC
	Р	Charging units adjusted	3.10.23	QC
	0	Minor adjustments	8.9.23	QC
	N	Substation/pv panels	8.9.23	QC
	М	Mound & south terrace updates	25.8.23	QC
	L	Mound & south terrace updates	16.8.23	QC
	K	BNG updates, arch updates	11.8.23	QC
	J	Solar panel added	08.8.23	zc
	I	Post-consultation drive changes	25.7.23	QC
	Н	Design/Key Updates	19.6.23	QC
	G	Arch/Design Updates	12.6.23	QC
	F	Design Updates	22.5.23	QC
	Е	Design Updates	10.5.23	QC
	О	Design Updates	13.4.23	QC
	U	Design Updates	23.3.23	QC
NOIS	В	Design Updates DRAFT	14.2.23	QC
REVISION	Α	Design Updates	7.2.23	QC

RAYNERS PENN

Landscape Masterplan

PLANNING 1:500 @ A0 12.12.2022

1491.002Q

e croydon@colmog.co.uk www.colmog.co.uk

The Old House, 2 Wellesley Court Road Croydon, Surrey CRO 1LE t +44 (0)20 8688 9083